EMAAR BEACHFRONT



EMAAR BEACHFRONT

Ultra-modern living at a leisurely pace

Located in the new vibrant Dubai Harbour, EMAAR
Beachfront is an exclusive coastal community
comprising 27 exceptional towers. Unlike anywhere
else in Dubai, residents will have 750 metres
of pristine white-sand beach on either side of
their home.





THE LOCATION

An island with a central Dubai address

Nestled between Jumeirah Beach Residence (JBR) and Palm Jumeirah, Emaar Beachfront is an island destination with an accessible, well-connected location.

Dubai Marina, the Palm and JBR will all be accessible within minutes, while the main areas of the city like Downtown Dubai and Dubai International Airport will be only a joyride away.

BEACH VISTA

BABABS WITH ALAID-BACK



BEACH VISTA AT EMAAR BEACHFRONT

The next level of refined beachfront living

The first estate to be launched at EMAAR Beachfront

is Beach Vista — a state-of-the-art apartment

building comprising two stately towers connected

by a podium level with a swimming pool.

BEACH VISTA

SEA POINT LIVING AT ITS FINEST

Beach Vista will offer 1, 2, 3, and 4-bedroom apartments all of which will embody refined, understated luxury. Apartments in Beach Vista will feature views of the crystal-blue waters of the















TAKE A PLUNGE IN THE AQUATIC PARADISE

Dip your toes in the sea or relax in the Beach Vista swimming pool with wondrous views.

With close proximity to other leisure and sports facilities at EMAAR Beachfront, Beach Vista residents will be truly spoilt for choice.





A WORLD OF ENTERTAINMENT AT YOUR DOORSTEP

Step outside your home and stumble upon a wide array of resort-style amenities, recreational facilities, stylish restaurants, and trendy cafes.

BEACH VISTA

TOWERI

FLOOR PLAN



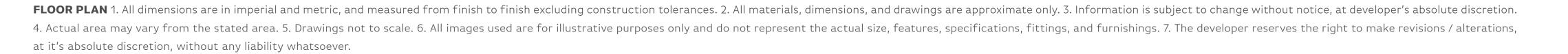
I BEDROOM

UNIT 01 | LEVEL 02-25 & 27-33

SUITE AREA	666.18 SQ.FT.	61.89 SQ.M.
BALCONY AREA	79.01 SQ.FT.	7.34 SQ.M.
TOTAL AREA	745.19 SQ.FT.	69.23 SQ.M.







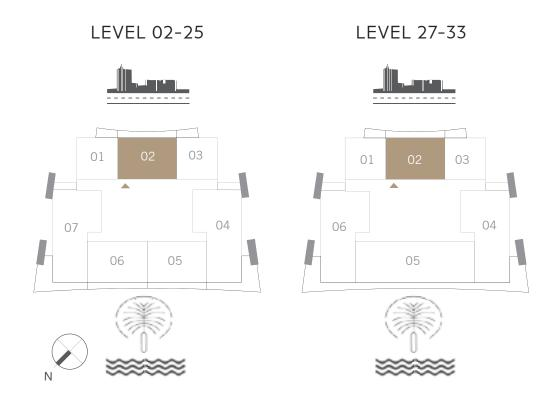


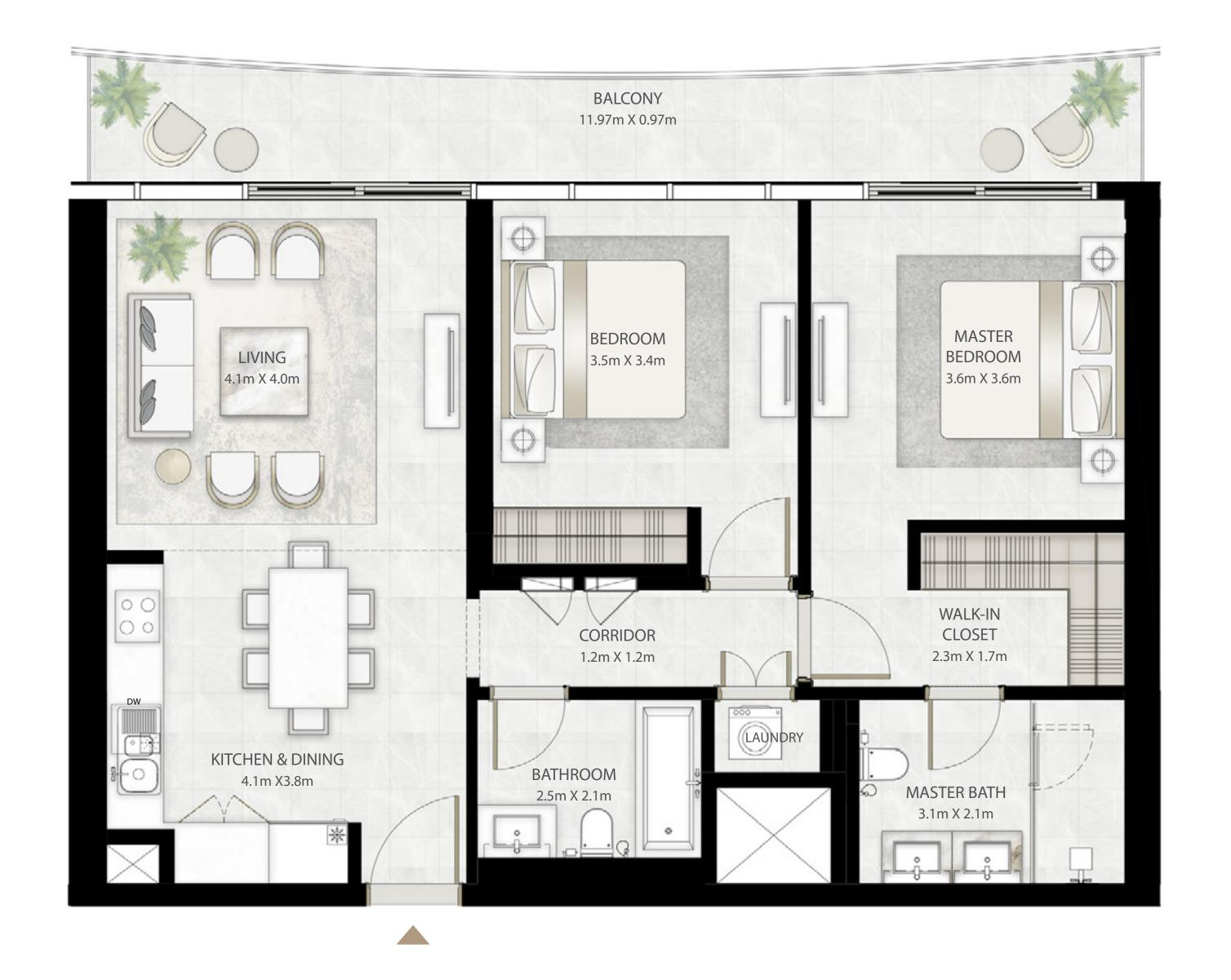
TOWERI

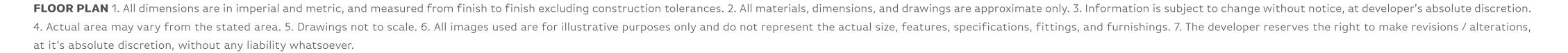
2 BEDROOM

UNIT 02 | LEVEL 02-25 & 27-33

SUITE AREA	1015.79 SQ.FT.	94.37 SQ.M.
BALCONY AREA	171.15 SQ.FT.	15.90 SQ.M.
TOTAL AREA	1186.94 SQ.FT.	110.27 SQ.M.







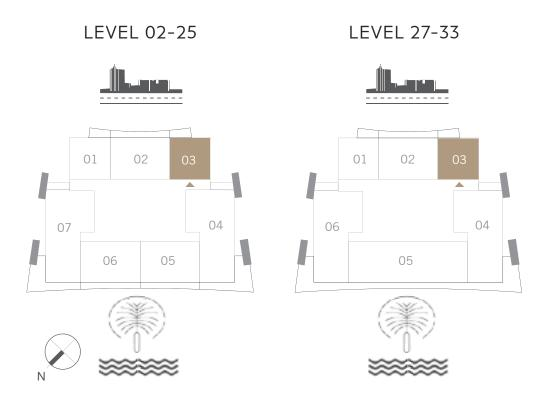





I BEDROOM

UNIT 03 | LEVEL 02-25 & 27-33

SUITE AREA	666.18 SQ.FT.	61.89 SQ.M.	
BALCONY AREA	79.01 SQ.FT.	7.34 SQ.M.	
TOTAL AREA	745.19 SQ.FT.	69.23 SQ.M.	







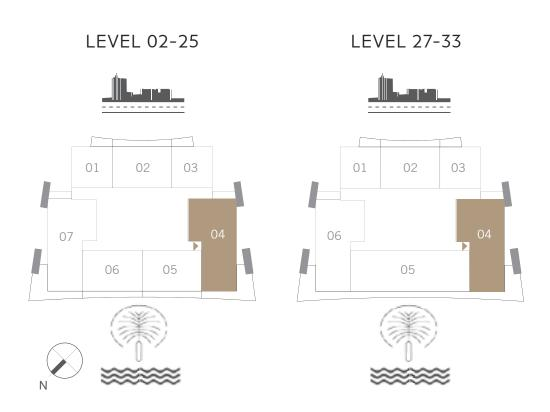


TOWERI

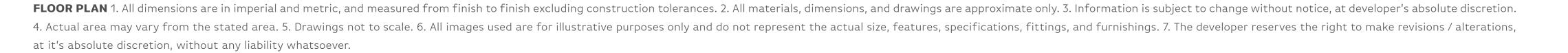
3 BEDROOM

UNIT 04 | LEVEL 02-25 & 27-33

SUITE AREA	1636.87 SQ.FT.	152.07 SQ.M.
BALCONY AREA	451.55 SQ.FT.	41.95 SQ.M.
TOTAL AREA	2088.42 SQ.FT.	194.02 SQ.M.









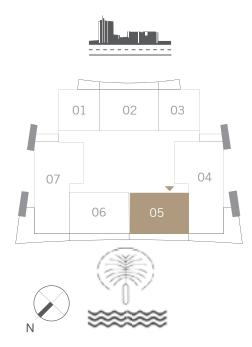
TOWERI

2 BEDROOM

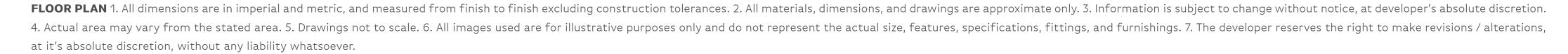
UNIT 05 | LEVEL 02-25

SUITE AREA	1015.68 SQ.FT.	94.36 SQ.M.
BALCONY AREA	162.97 SQ.FT.	15.14 SQ.M.
TOTAL AREA	1178.65 SQ.FT.	109.50 SQ.M.

LEVEL 02-25









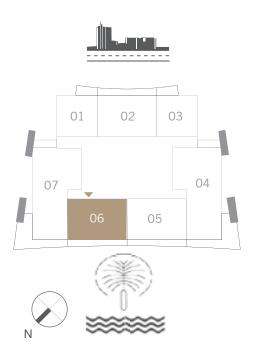


2 BEDROOM

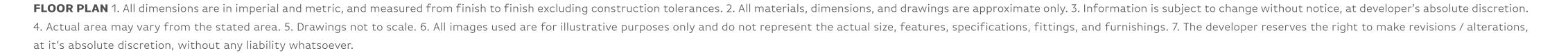
UNIT 06 | LEVEL 02-25

SUITE AREA	1015.68 SQ.FT.	94.36 SQ.M.
BALCONY AREA	162.97 SQ.FT.	15.14 SQ.M.
TOTAL AREA	1178.65 SQ.FT.	109.50 SQ.M.

LEVEL 02-25







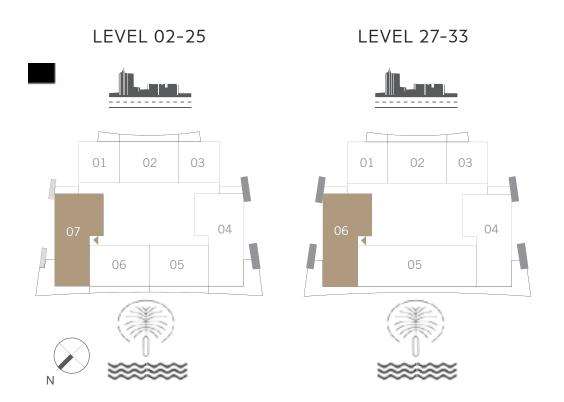


TOWERI

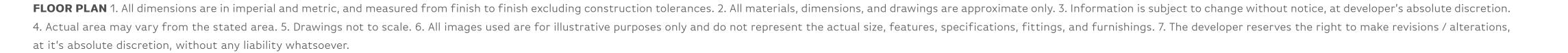
3 BEDROOM

UNIT 07 | LEVEL 02-25 & UNIT 06 | LEVEL 27-33

SUITE AREA	1629.66 SQ.FT.	151.40 SQ.M.
BALCONY AREA	451.55 SQ.FT.	41.95 SQ.M.
TOTAL AREA	2081.21 SQ.FT.	193.35 SQ.M.









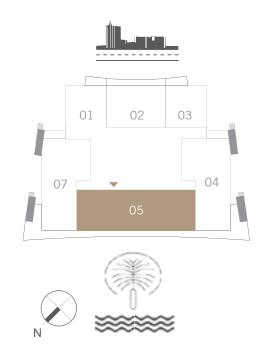


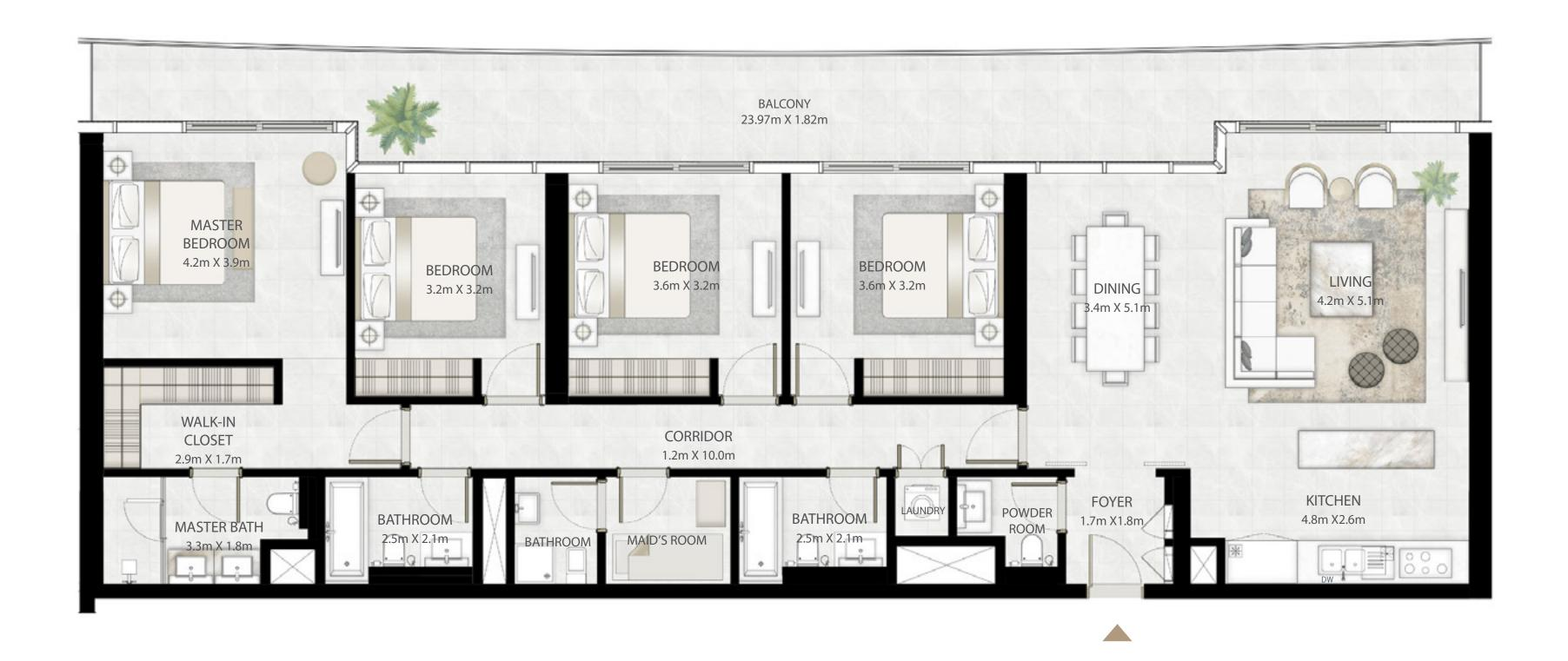
4 BEDROOM

UNIT 05 | LEVEL 27-33

SUITE AREA	1929.97 SQ.FT.	179.30 SQ.M.
BALCONY AREA	438.20 SQ.FT.	40.71 SQ.M.
TOTAL AREA	2368.17 SQ.FT.	220.01 SQ.M.

LEVEL 02-25







TOWER 2

FLOOR PLAN

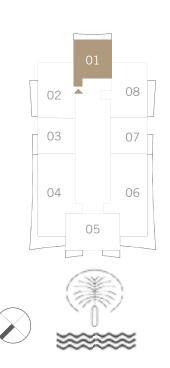


I BEDROOM

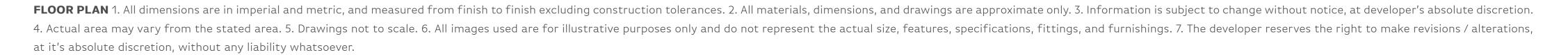
UNIT 01 | LEVEL 02-14 & 16-26

SUITE AREA	746.37 SQ.FT.	69.34 SQ.M.
BALCONY AREA	120.02 SQ.FT.	11.15 SQ.M.
TOTAL AREA	866.39 SQ.FT.	80.49 SQ.M.











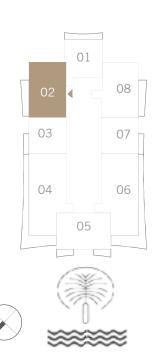


2 BEDROOM

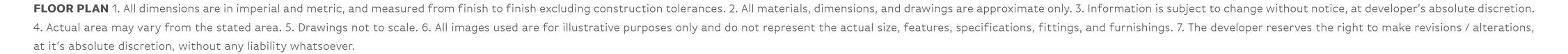
UNIT 02 | LEVEL 02-14 & 16-26

SUITE AREA	1019.67 SQ.FT.	94.73 SQ.M.
BALCONY AREA	142.51 SQ.FT.	13.24 SQ.M.
TOTAL AREA	1162.18 SQ.FT.	107.97 SQ.M.











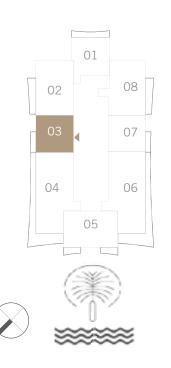


I BEDROOM

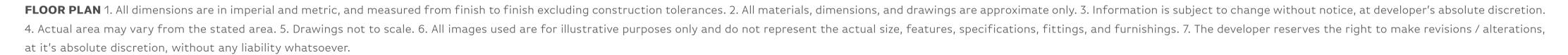
UNIT 03 | LEVEL 02-14 & 16-26

SUITE AREA	664.99 SQ.FT.	61.78 SQ.M.
BALCONY AREA	56.83 SQ.FT.	5.28 SQ.M.
TOTAL AREA	721.82 SQ.FT.	67.06 SQ.M.











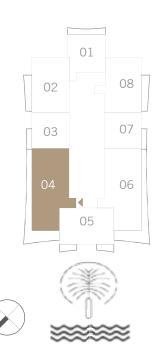


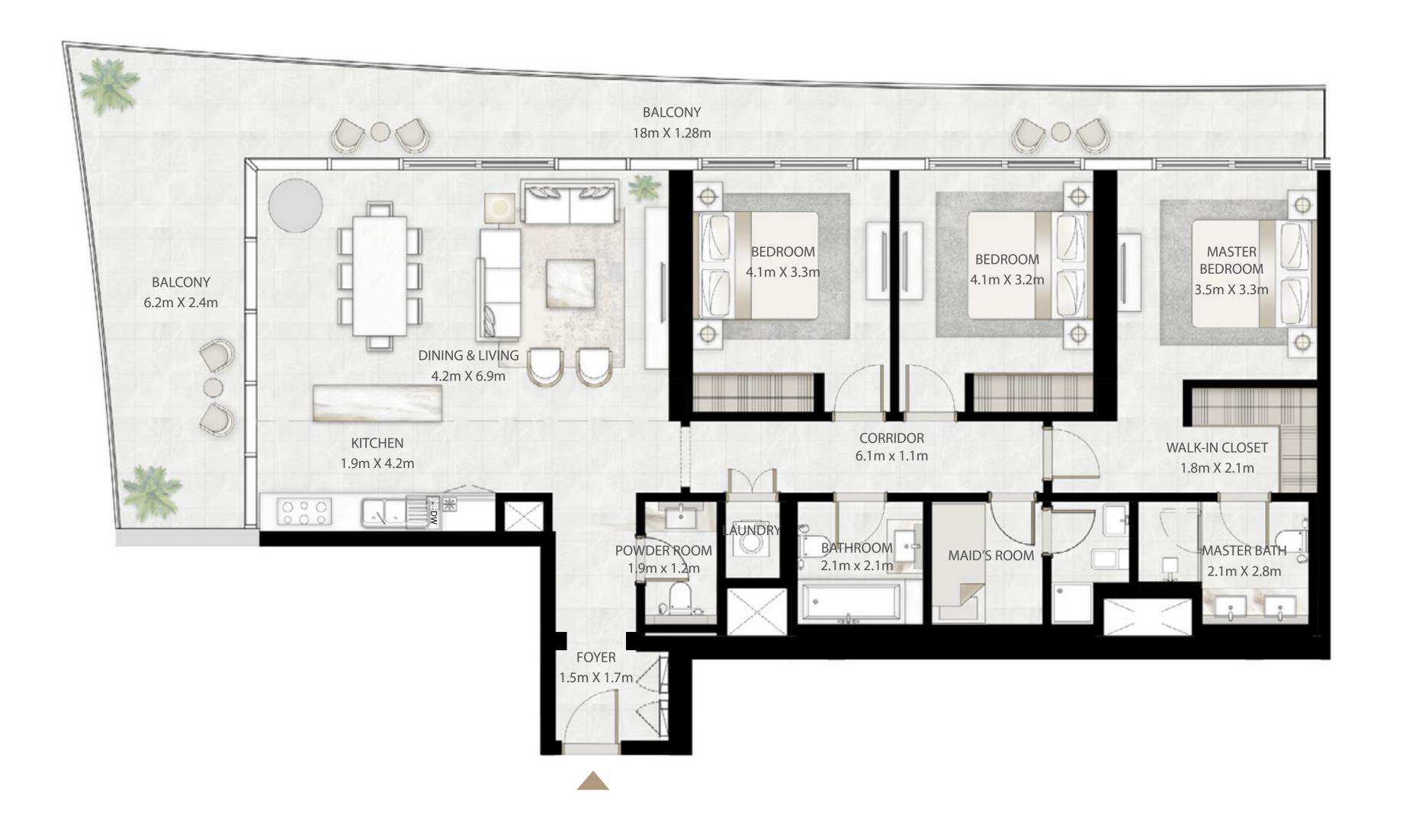
3 BEDROOM


UNIT 04 | LEVEL 02-14 & 16-26

SUITE AREA	1487.79 SQ.FT.	138.22 SQ.M.
BALCONY AREA	480.18 SQ.FT.	44.61 SQ.M.
TOTAL AREA	1967.97 SQ.FT.	182.83 SQ.M.












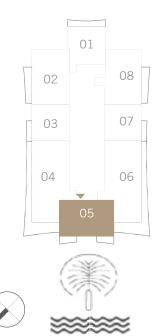


2 BEDROOM


UNIT 05 | LEVEL 02-14 & 16-26

SUITE AREA	1023.76 SQ.FT.	95.11 SQ.M.
BALCONY AREA	123.35 SQ.FT.	11.46 SQ.M.
TOTAL AREA	1147 11 SQ FT	106.57.SQ.M













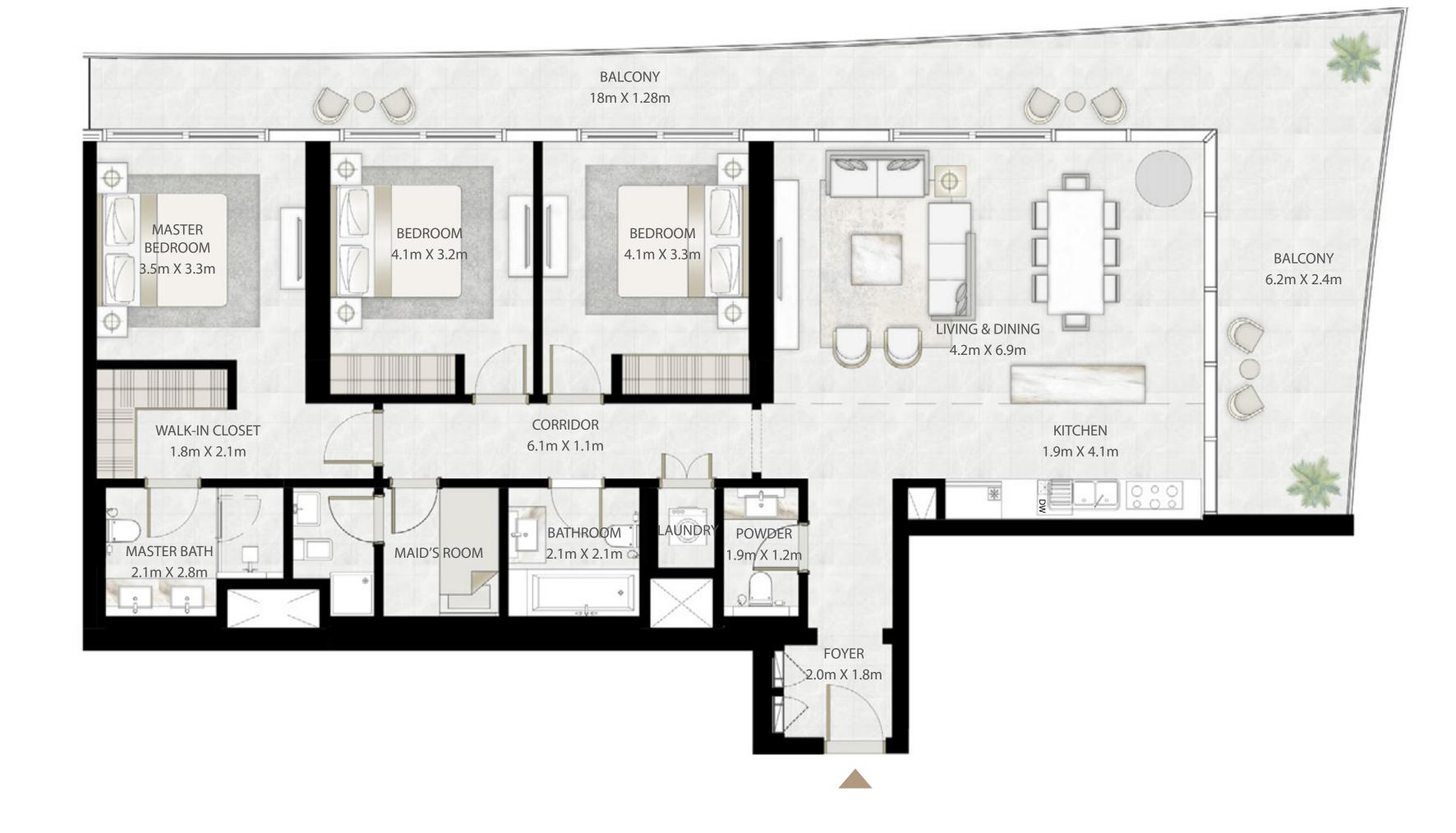
3 BEDROOM

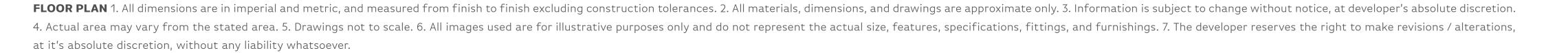
UNIT 06 | LEVEL 02-14 & 16-26

SUITE AREA	1498.44 SQ.FT.	139.21 SQ.M.
BALCONY AREA	480.18 SQ.FT.	44.61 SQ.M.
TOTAL AREA	1978.62 SQ.FT.	183.82 SQ.M.











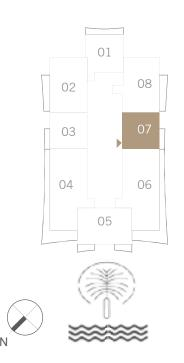


I BEDROOM

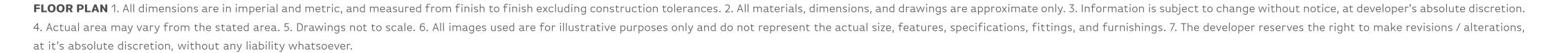
UNIT 07 | LEVEL 02-14 & 16-26

SUITE AREA	665.42 SQ.FT.	61.82 SQ.M.
BALCONY AREA	56.83 SQ.FT.	5.28 SQ.M.
TOTAL AREA	722.25 SQ.FT.	67.10 SQ.M.











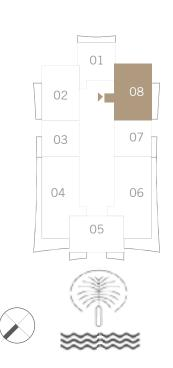


2 BEDROOM

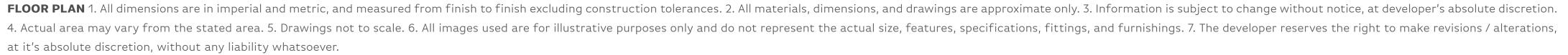
UNIT 08 | LEVEL 02-14 & 16-26

SUITE AREA	1081.02 SQ.FT.	100.43 SQ.M.
BALCONY AREA	142.51 SQ.FT.	13.24 SQ.M.
TOTAL AREA	1223.53 SQ.FT.	113.67 SQ.M.











For more information on BEACH VISTA AT EMAAR BEACHFRONT, please call 24 hour hotline 800 36227 (UAE) or +971 4 366 1688 (International). Visit our online sales centre at emaar.com or any of our sales centres across the UAE.

DUBAI

Dubai Hills Estate Sales Pavillion | Umm Suqeim Road

Emaar Sales Centre | Downtown Dubai

Dubai Creek Harbour Sales Pavilion | Ras Al Khor

ABU DHABI

Emaar Sales Centre | Al Nahda Tower, Ground Floor, 4th Street, Corniche, Al Muroor Road

Open from Saturday - Thursday, from 8.30am - 6pm

